

C4 ODYSSEY, INC.

(Formerly GNCC CAPITAL, INC.)

SUPPLEMENTAL INFORMATION FILING

OTC WEEKLY REPORT ON STOCK TRADING AND OTHER KEY STATISTICS FOR THE WEEK ENDED

JANUARY 15, 2016

FILED: JANUARY 19, 2016

BACKGROUND:

The Company attaches as an Exhibit to this Supplemental Information Filing, the Weekly Stock Trading Reports and Statistics as provided to the Company, on a weekly basis, by the OTC Markets Group, the weekly report attached hereto pertains to the week ended January 15, 2016.

KEY WEEKLY STATISTICS FOR THE WEEK ENDED JANUARY 15, 2016:

Volume (Shares): 225,900 Volume (Dollars): \$22 Weekly High: \$0.0001 Weekly Low: \$0.0001 Week Close: \$0.0001 Average Trading Price: \$0.0001 Number of Trades: 2 Average Daily Trading Volume: 45,180 52 Week High: \$0.0001 (01/16/2015)

52 Week Low: \$0.000001 (01/16/2015)

INFORMATION DISCLOSED IN THIS WEEKLY OTC MARKET REPORT:

Full details of Short Interest which has been detailed down on a Daily Basis (See Exhibit).

High Price

Low Price

Average Price

Average Price

Median Price

Number of Trades

Dollar Volume

Average Daily

Median Daily Volume

VWAP

52 Week High

52 Week Low

Daily Analysis for Week under Review:

Closing Bid

Closing Ask

High

Low

Last Sale

Volume

Dollar Volume

REG SHO / RULE 4320

Quarterly Break Downs reflecting:

Closing Bid

High Bid

Low Bid

High

Low

Last Sale

UNDERTAKING:

The Company, in the interests on providing timeous information to its stockholders, will now publish these Weekly Stock Trading Reports and Statistics as provided to the Company by the OTC Markets Group; on a weekly basis.

EXHIBIT:

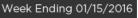
OTC Market Data For Week Ended: January 15, 2016

DATED: JANUARY 19, 2016

RONALD YADIN LOWENTHAL C4 ODYSSEY, INC. EXECUTIVE CHAIRMAN



GNCC Capital, Inc.





Daily \$0.00020

0.00010

Weekly Activity

0.0001 0.00 (0%) V 225,900

0.0001 (1/12/16)
0.0001 (1/12/16)
-
-
2
22
45,180
ne 225,900
0.0001
0.0001 (1/16/15)
0.00001 (1/16/15)
26.74 B

GNCC CAP INC as of 1/15/2016

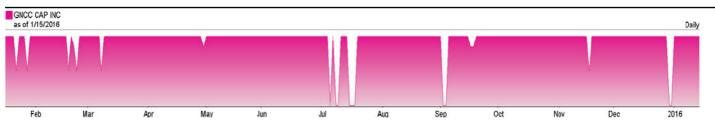
Visit otciq.com for Weekly Time and Sales

Blue Sky

Contact Issuer Services to Subscribe to the Blue Sky Monitoring Service


01/08	01/11	01/12	01/13	01/14	01/15
	Monday	Tuesday	Wednesday	Thursday	Friday
	1/11/16	1/12/16	1/13/16	1/14/16	1/15/16
Closing Bid	0.00	0.00	0.00	0.00	0.00
Closing Ask	0.0001	0.0001	0.0001	0.0001	0.0001
High	-	0.0001	-	-	-
Low	-	0.0001	-	-	-
Last Sale	-	0.0001	-	-	-
Volume	-	225,900	-	-	-
Dollar Volume	-	23	-	-	-
Reg Sho/Rule 43	20 No	No	No	No	No

Quarterly



	Qtr 3 4/1/15-6/30/15	Qtr 4 7/1/15-9/30/15	Qtr 1 10/1/15-12/31/15	Qtr 2 1/1/16-1/15/16
Closing Bid	0.00	0.00	0.00	0.00
High Bid	0.00	0.00	0.00	0.00
Low Bid	0.00	0.00	0.00	0.00
High	0.0001	0.0001	0.0001	0.0001
Low	0.00001	0.00005	0.00001	0.0001
Last Sale	0.0001	0.0001	0.0001	0.0001

T 212.896.4420 F 212.652.5920 E issuers@otcmarkets. © Copyright 2016 OTC Markets Group Inc. All Rights Reserved





GNCC Capital, Inc.



Short Interest

Short Interest Short Interest provided						
Date	Short Interest	% Change	Avg. Daily Share Volume	Days to Cover	Split	
5/29/15	0	-100.0	931,844	0.0	No	
5/15/15	2,500	0.0	1,090,909	1.0	No	
4/30/15	2,500	0.0	1,254,800	1.0	No	
4/15/15	2,500	0.0	3	833.33	No	
3/31/15	2,500	0.0	135,833	1.0	No	
3/13/15	2,500	0.0	3,134,050	1.0	No	

News

There were no news releases published to the OTC Disclosure & News Service this week.

Financial & Research Reports

There were no financial reports published to the OTC Disclosure & News Service this week.

Videos & Investor Presentations

There were no videos or presentations published to the OTC Disclosure & News Service this week.

OTC Markets Group hereby grants to the Company and its affiliates a non-exclusive, non-assignable and non-transferable license to receive, reproduce and use the information contained in this OTC Market Report for the company's private use at the company's and it affiliates' location(s) for no other purpose. The company and its affiliates may not sell, lease, furnish, or otherwise permit or provide access to this OTC Market Report to any other person, except that the company and its affiliates may furnish this OTC Market Report to (i) the company's shareholders, potential investors or customers, on a non-continuous basis, using the following methods and no other method: (a) in written advertisements, correspondence, or other literature and (b) during voice telephonic conversations not entailing computerized voice, automated information inquiry systems, or any similar technology, and (ii) for internal purposes, to its and its affiliates' directors, officers, employees and advisors. The company and its affiliates shall take reasonable security precautions to prevent persons not authorized herein to receive this OTC Market Report from gaining access to this OTC Market Report.